

Office of Probation & Correctional Alternatives **Sixth Annual Ignition Interlock** Manufacturers' Conference

9:30 a.m. - 4:30 p.m. Alfred E. Smith Building 80 South Swan Street Albany, New York 12210

July 10, 2015

July 10, 2015

Update on Leandra's Law-Impact on Public Safety:

Welcome & Introductions-

- Robert Maccarone, Deputy Commissioner and Director, DCJS OPCA
- Gary Govel, Director of Adult Operations, DCJS OPCA











Leandra's Law







July 10, 2015

Leandra's Law

November 18, 2009:

Former Governor, David Paterson, signed *Chapter 496 of the Laws of 2009*, otherwise known as "Leandra's Law."

FIRST Effective Date - December 18, 2009:

New Class E Felony Offense-Enhanced Penalties for Persons who Operate a Motor Vehicle while Intoxicated, with a Child Passenger under 16 years of age. Penalty of up to 4 years in state prison.



Leandra's Law

Second Effective Date August 15, 2010- VTL §1192 (2), (2-a), or (3)

- □Requires that persons convicted of having committed VTL Section 1192 misdemeanor or felony DWI crimes, on or after the date of enactment, (November 18, 2009) and sentenced on or after August 15, 2010; shall be sentenced to a period of probation or conditional discharge, in addition to any sentence of imprisonment or payment of any fine or penalty imposed, and that they be ordered to install an Ignition Interlock Device (IID) in any motor vehicle they "own or operate."
- ☐ The term of probation or conditional discharge shall run *consecutive* to any term of imprisonment.
- ☐ The IID condition appears on the NYS Driver's License and the Driver's License File.



July 10, 2015

Chapter 169 of the Laws of 2013

July 26, 2013- Governor Cuomo signed Chapter 169 of the Laws of 2013, amending Chapter 496 of the Laws of 2009 and strengthening Leandra's Law. The new law applies to those violations committed on or after November 1, 2013 and accomplishes the following:

- □Extends the period of interlock restriction to a **minimum of 12 months** (from 6 months). Installation requirement shall terminate upon submission of proof from the offender that they had installed and maintained the device for at least six (6) months unless the court ordered a longer duration of installation.
- □Authorizes the imposition of IIDs to be installed prior to sentencing as a preventive measure. The period of IID restriction will commence from the earlier of the date of sentencing or the date an IID was installed in advance of sentencing.



Chapter 169 of the Laws of 2013

- □Those defendants who claim he/she is not the owner of any motor vehicle and that he/she will not operate any motor vehicle during the period of interlock restriction must assert such under oath and on the court record.
- □ Revised language potentially subjects an offender to additional charges (i.e., Perjury) if he/she is found to have intentionally made a false statement to a court.
- □ "Owner" shall have the same meaning as provided in Vehicle and Traffic Law §128.



July 10, 2015

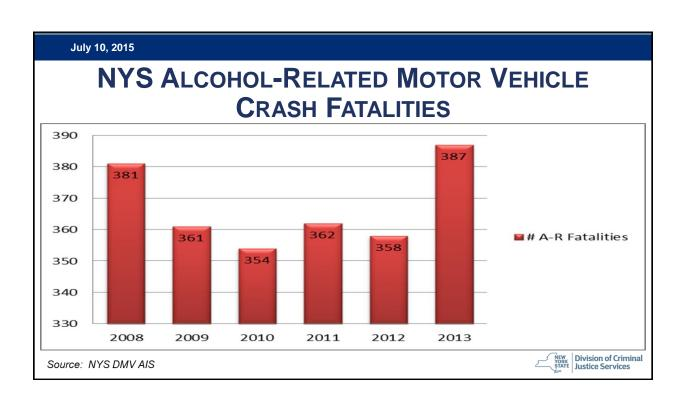
Chapter 169 of the Laws of 2013

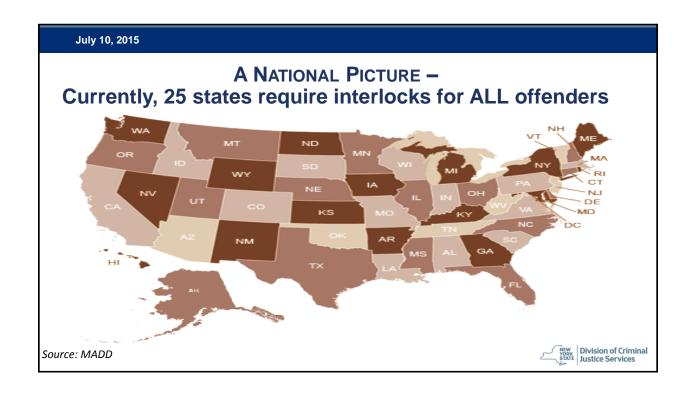
- □Ensures that youth adjudicated as **Youthful Offenders** of DWI will be subject to Leandra's Law provisions, including the ignition interlock requirement.
- DEXPANDS upon the **Class E Felony**, Aggravated Unlicensed Operation 1st degree to capture operators who were given the benefit of a conditional license after a DWI and/or alcohol related offense and then drive impaired again.



Proposed Amendments to Part 358 to Accomplish the Following Goals:

- Ensure consistency with Chapter 169 of the Laws of 2013 for New York State, including the provision that courts may order the installation of the IID prior to sentencing.
- Ensure consistency with the National Highway Traffic Safety Administration (NHTSA) recommended standards for states.
- Recognize the necessity for lowered breath test volume in IID's for individuals with documented medical conditions.
- Define Real-Time Reporting consistent with IID advancing technologies.
- Define Emergency Response Protocol to ensure statewide consistency for counties implementing such.
- Clarify the requirement that operators report for service visits, consistent
 with the classification of IID's.





Impaired Driving in New York State A Status Report

NYS Sixth Annual Ignition Interlock Manufacturers' Conference Albany, New York July 10, 2015

Presented by

Anne Dowling, PhD.
Deputy Director
Institute for Traffic Safety Management & Research
University at Albany

Alcohol-Impaired Driving What's Happening?

- > Fatal & Personal Injury Crashes
- > VTL 1192 & 1198 Arrests
- Drivers Sentenced to Ignition Interlock Under Leandra's law

FATAL & PERSONAL INJURY CRASHES

- Where & When They Happen
- Gender & Age of Driver
- Other Factors Involved

NYS Fatal & Personal Injury Police-Reported Crashes & Fatalities

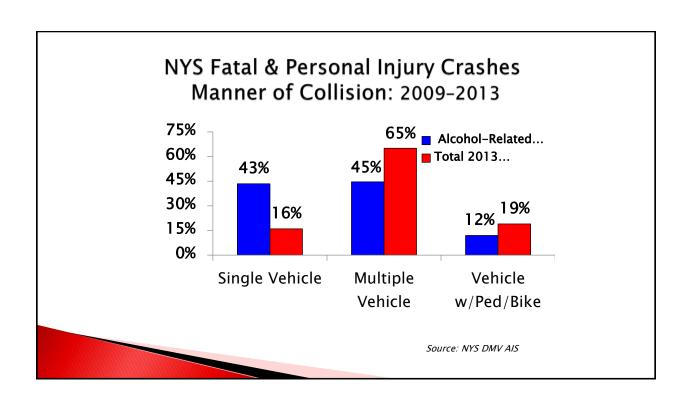
	2009	2010	2011	2012	2013	Change 2009- 2013
Total F&PI Crashes	121,419	122,181	117,652	114,000	115,701	-4.7%
A-R F&PI Crashes	5,005	4,772	4,628	4,796	4,606	-8.0%
% of Total	4.1%	3.9%	3.9%	4.2%	4.0%	
Total Fatalities	1,148	1,192	1,153	1,163	1,188	+3.5%
A-R Fatalities	361	354	362	358	387	+7.2%
% of Total	31.4%	29.7%	31.4%	30.8%	32.6%	

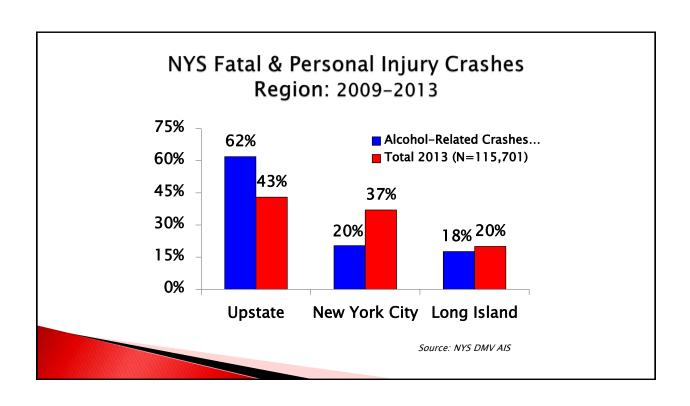
Source: NYS DMV AIS

Fatalities in NYS Alcohol-Related Crashes 2009-2013

	Fatalities in A-R Crashes (N=1,822)
Drivers	991 (54%)
Drinking Drivers	908 (50%)
Passengers	325 (18%)
Drinking Passengers	265 (15%)
Pedestrians	458 (25%)
Drinking Pedestrians	392 (22%)
Bicyclists	48 (3%)
Drinking Bicyclists	41 (2%)

Source: NYS DMV AIS

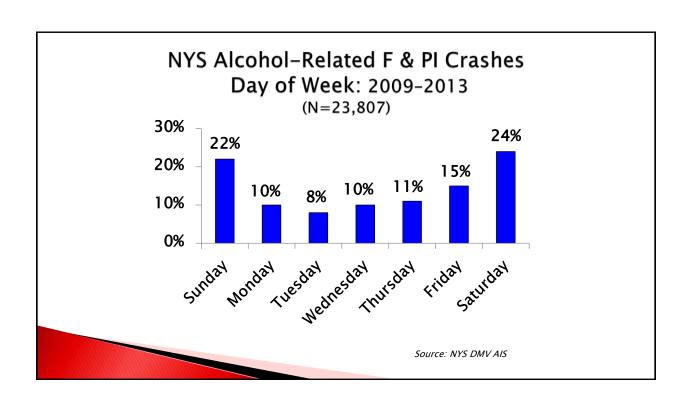


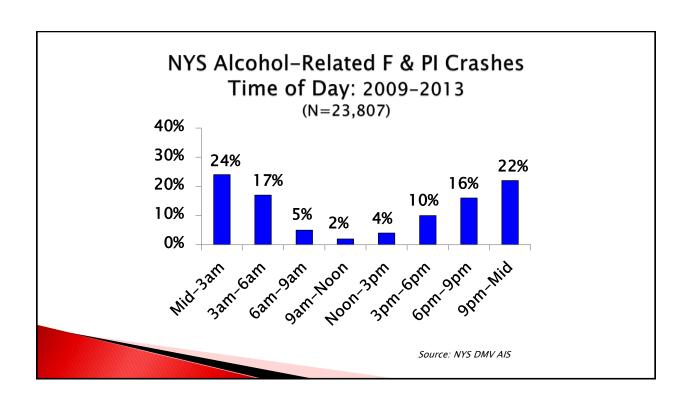


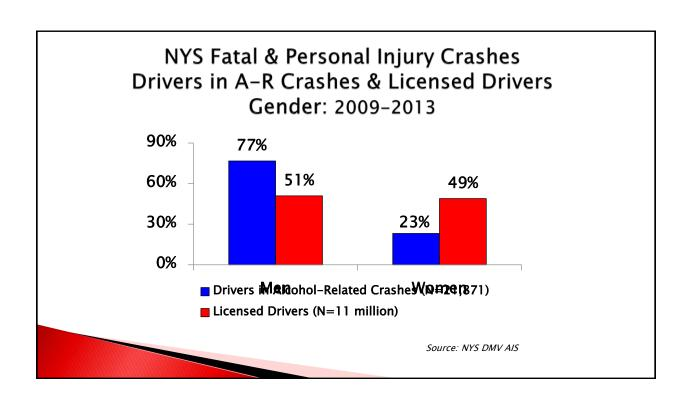
NYS Alcohol-Related F & PI Crashes Top Five Counties: 2009-2013

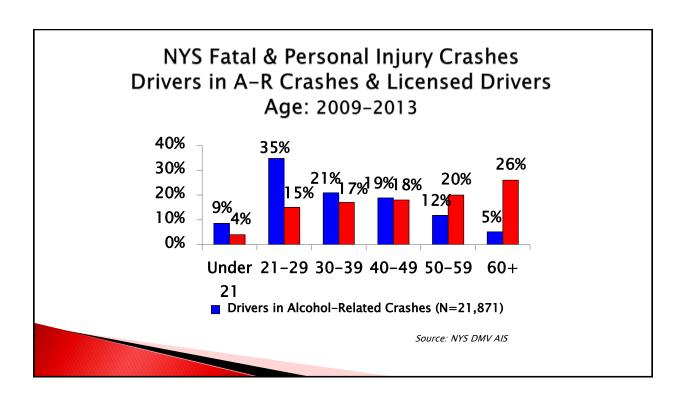
	#	%	% of Lic Dr 2013
Suffolk	2,422	10.2%	9.6%
Nassau	1,765	7.4%	8.7%
Kings	1,499	6.3%	8.1%
Erie	1,471	6.2%	5.6%
Queens	1,369	5.8%	9.5%
Statewide Total	23,807		11,425,15 7

Source: NYS DMV AIS









NYS Alcohol-Related F & PI Crashes Selected Contributing Factors: 2009-2013

	Drivers (N=21,871)
Alcohol Involvement	93%
Unsafe Speed	25%
Drugs (Illegal)/Prescription Medication	3%

Source: NYS DMV AIS

Alcohol-Impaired Driving Arrests in New York State

- Where & When They Happen
- Gender & Age of Driver
- Other Offenses Involved

Alcohol-Impaired Driving Arrests (VTL 1192.1-3)

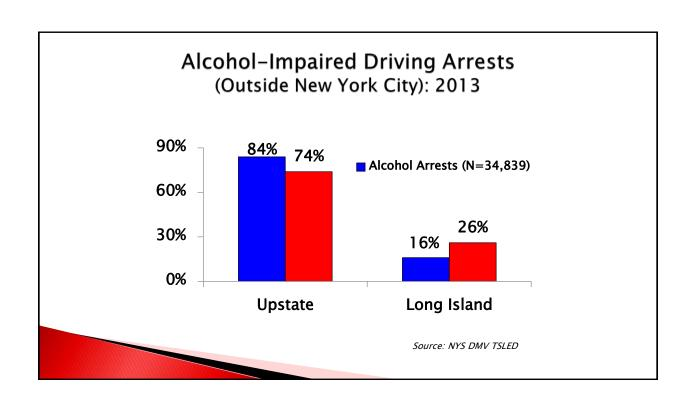
	2009	2010	2011	2012	2013	Chang e 2009- 2013
Drivers Ticketed	45,053	43,023	39,164	36,953	34,839	-22.7%
Tickets Issued	77,750	75,043	68,804	64,668	60,898	-21.7%

Source: NYS DMV TSLED

Selected Companion Tickets Issued: 2013

	Alcohol-Impaired Drivers (N=34,839)
Speeding	21%
Drugs (1192.4 & 4a)	3%
Seat Belts	3%
Cell Phone/Texting	1%

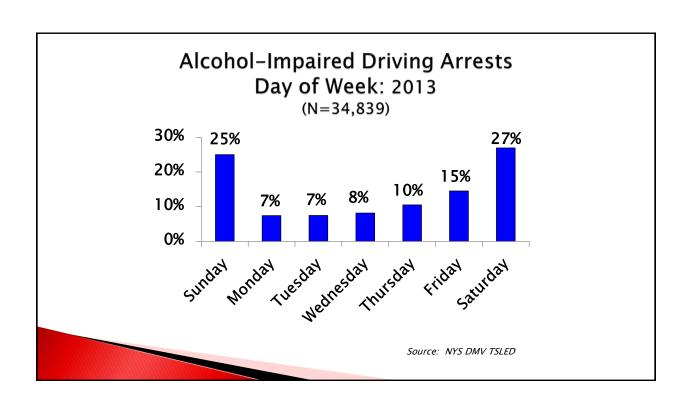
Source: NYS DMV TSLED

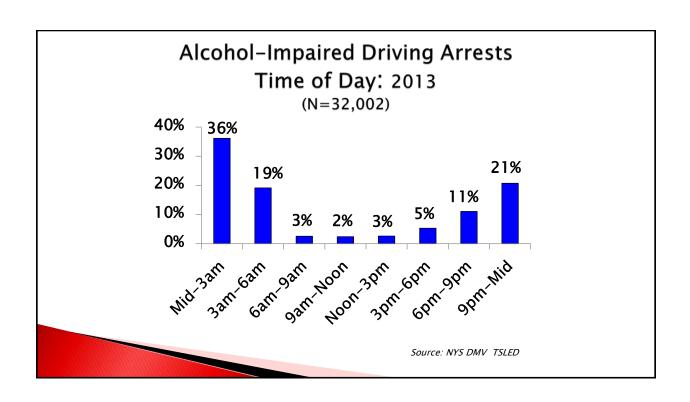


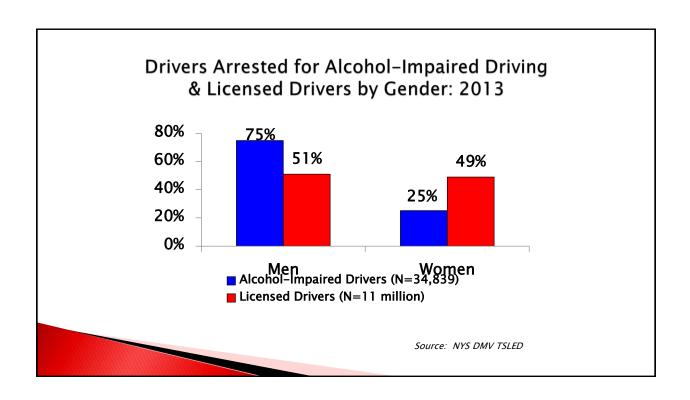
Alcohol-Impaired Driving Arrests (Outside New York City) Top Five Counties: 2013

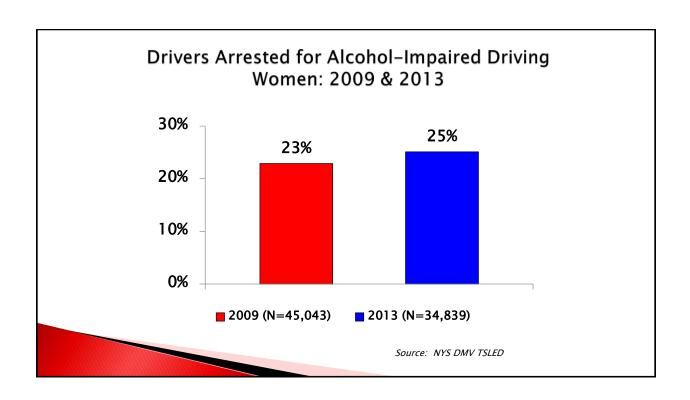
	#	%	% of Lic Dr 2013
Erie	3,071	8.8%	5.6
Suffolk	3,046	8.7%	9.6
Monroe	2,545	7.3%	4.5
Nassau	2,439	7.0%	8.7
Westchester	1,861	5.3%	5.7
Total	34,839		7,950,403

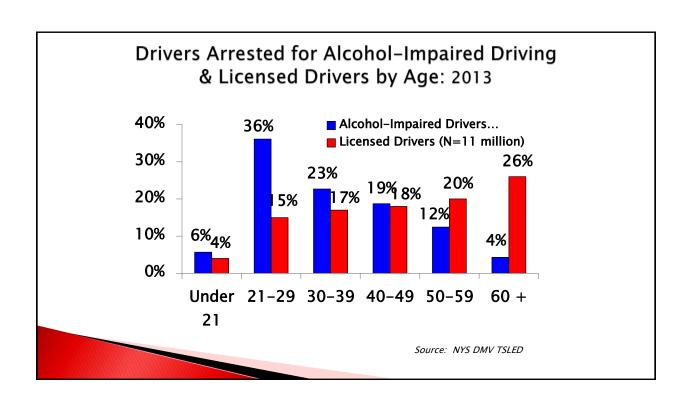
Source: NYS DMV TSLED

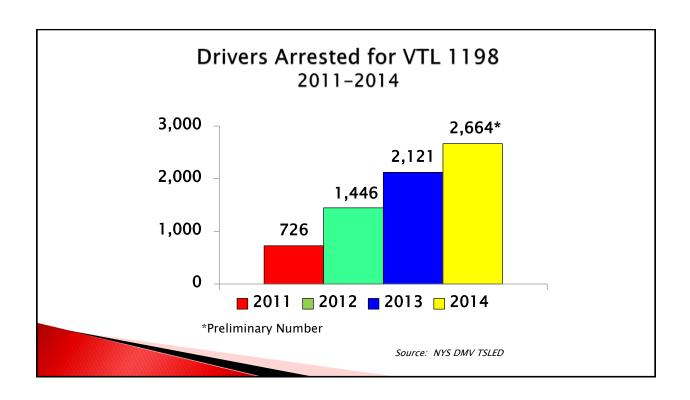


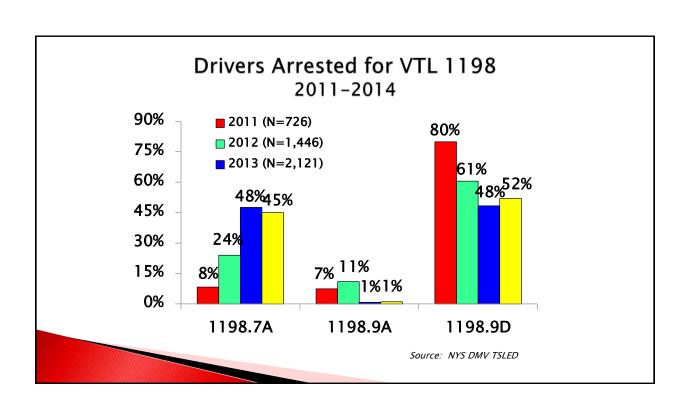












SUMMARY Alcohol-Impaired Driving

	Change 2009 vs 2013	Change 2011 vs 2014	Percent Change
Alcohol-Related F&PI Crashes	-399		- 8%
A-R Fatalities	+26		+ 7%
1192 Arrests (TSLED)	-10,214		-23%
1198 Arrests (TSLED)		+1,938	inc 3+ times

Leandra's Law Ignition Interlock Component

Original Research Question of Effectiveness

Are convicted drinking drivers who have been on an IID less likely to recidivate than drivers who have not been on an IID?

Challenge has been obtaining the data needed to answer the question!

Effectiveness of Leandra's Law Study Design

- Drivers sentenced to interlock between July 2011 and June 2012
- Examine driving behavior...
 - 1. Between sentence date & installation date
 - 2. While on interlock
 - 3. After interlock is de-installed
- Examine driving behavior with regard to...
 - 1. Arrests & convictions
 - 2. Crash involvement

COMPARISON OF DRIVERS SENTENCED TO INTERLOCK* AND DRIVER LICENSE FILE

	#	%
Drivers Sentenced to Interlock	18,523	
# Drivers w/Possible NY License	15,851	86%
# Drivers on License File	14,835	80%

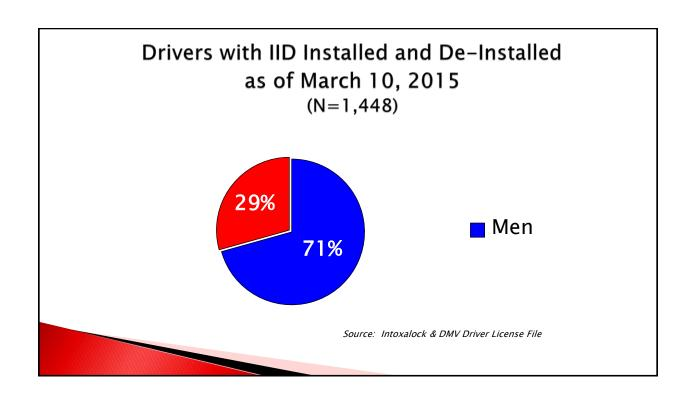
*Note: Study Period: July 2011-June 2012

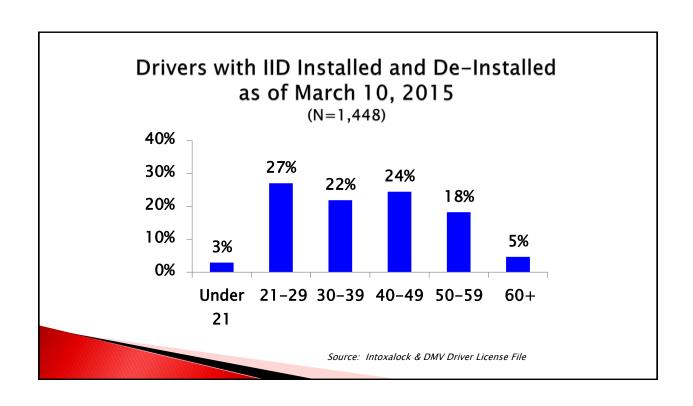
Source: NYS DMV AIS & NYS OPCA

Intoxalock Drivers Matched to OPCA Files

- ◆ 11,606 = NYS Intoxalock Drivers
- 1,719 = Matched to OPCA files for study period
- 1,536 = Drivers with IID installed and de-installed as of March10, 2015
- 145 = Drivers with IID installed but not yet de-installed
- 38 = Drivers with 2 convictions & two sentences to IID

Source: Intoxalock (3/10/15) & NYS OPCA





Drivers with IID Installed and De-installed Top Ten Counties by Arrest

(N=1,448)

	#	%		#	%
1. Suffolk	158	10.9%	6. Wayne	58	4.0%
2. Nassau	116	8.0%	7. Niagara	43	3.0%
3. Monroe	72	5.0%	8. Oneida	41	2.8%
4. Ontario	61	4.2%	9. Broome	40	2.8%
5. Orange	61	4.2%	10. Chemung	40	2.8%

Source: Intoxalock & DMV Driver License File

Driving History Between Sentence Date & IID Install Date (N=1,448)

	#	%
Drivers with 1192 Arrest & Conviction	5	0.3%
Drivers with 1198 Arrest & Conviction	8	0.6%
Drivers with 1192 & 1198 Arrests & Convictions	1	<0.1%
Drivers Involved in Alcohol-Related Crash*	0	0.0%

* Note: Based on arrest event.

Source: Intoxalock & DMV Driver License File

Driving History While on IID (N=1,448)

	#	%
Drivers with 1192 Arrest & Conviction	12	0.8%
Drivers with 1198 Arrest & Conviction	5	0.3%
Drivers with 1192 & 1198 Arrests & Convictions	2	0.1%
Drivers Involved in Alcohol-Related Crash	0	0.0%

Source: Intoxalock & DMV Driver License File

Driving History After IID De-Installed (N=1,448)

	#	%
Drivers with 1192 Arrest & Conviction	70	4.8%
Drivers with 1192 Arrest Pending	18	1.2%
Drivers Involved in Alcohol-Related Crash	1	<0.1%

Source: Intoxalock, DMV Driver License File & TSLED

Next Steps in Effectiveness Study of Leandra's law

- Explore obtaining data from additional IID vendors
- Match vendor data against driver license file
- Examine driving history of drivers on an IID
- Compare to driving history of drivers convicted of an alcohol offense during the one-year prior to implementation of Leandra's Law

SUMMARY Driving History of Drivers on IIDs

	Sentence Date to IID Installed	While on IID	After IID De-installed
Drivers with 1192 Arrest & Conviction	5 (0.3%)	12 (0.8%)	70 (4.8%)
Drivers with 1198 Arrest & Conviction	8 (0.6%)	5 (0.3%)	NA
Drivers with 1192 & 1198 Arrests & Convictions	(<0.1%)	2 (0.1%)	NA
Drivers with Pending 1192 Arrest			18 (1.2%)
Drivers Involved in Alcohol- Related Crash	0 (0.0%)	0 (0.0%)	1 (<0.1%)

Contact Information

Anne Dowling ITSMR

E-mail: adowling@itsmr.org

Website: www.itsmr.org



Update on NYS DWI Arrests, Convictions & IID Statistics

Shaina Kern, Community Correction Representative II, DCJS OPCA

July 10, 2015



- ✓ Aggravated DWI With A Child Cases: December 18, 2009 thru June 22, 2015
- ✓ Aggravated DWI With A Child Dispositions: December 18, 2009 thru June 22, 2015
- ✓ Manufacturer Snapshot Summary Chart: August 2011 May 2015
- ✓ IID NYS Total Program Report: August 15, 2010 March 31, 2015
- ✓ Ignition Interlock Annual Statistics: 2010 2014
- ✓ IID Negative Event Counts by County- January 1, 2014 December 31, 2014
- ✓ VTL 1192 Felony & Misdemeanor Arrests: January 2009 May 2015
- ✓ VTL 1192 Felony & Misdemeanor Convictions: January 2009 May 2015
- ✓ Dispositions of DWI Arrests- 2010 2014



July 10, 2015

Leandra's Law Dispositions December 18, 2009- June 22, 2015

Class E Felony Arrests (VTL 1192 (2-a)(b))
 Aggravated DWI with a Child under 16 years of age in a motor vehicle

Arrests: 4,691

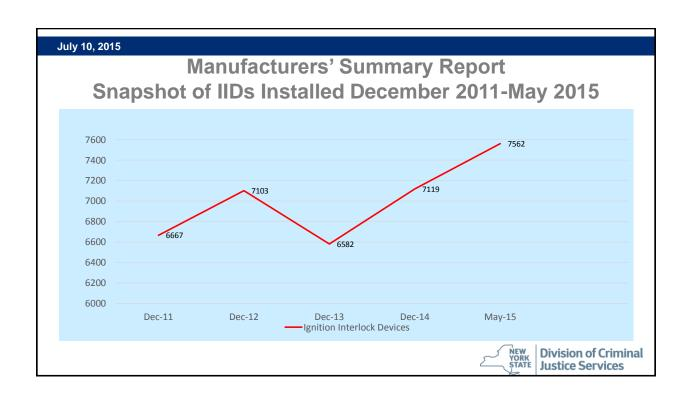
• Dispositions: 3,775

Total Sentences: 3,625



July 10, 2015										
Leandra's Law Sentences Aggravated DWI w/Child Cases December 18, 2009- June 22, 2015										
Prison	141 (3.9%)									
Local Jail	275 (7.6%)									
Time Served	30 (0.8%)									
Jail & Probation	712 (19.6%)									
Probation	1641 (45.3%)									
Fine	722 (19.9%)									
Conditional Discharge	98 (2.8%)									
Unconditional Discharge	5 (0.1%)									
TOTAL SENTENCES	3,625 (100%)									
		vision of Crimina stice Services								

		NY	SI	ID I	Иan	ıufa	actu	ıre	rs'	Mo	nth	าไV	Rei	or	t
				ers' Monthly											
				Criminal Jus		es									
	0	ffice of Pr	obation a	and Correcti	onal Altern	natives									
Manufacturer	:				Reporting	Month/Ye	ar:								
Device Name	/Model:				NYS Devic	e Class:									
			D	EVICE COUN							NEGATIV	E EVENT C	OUNTS		
					Fee S	tatus, # of	Units						Lock-	outs	
	Remaining from Prior	Installs,	De- Installs, Report	Total Remaining at end of				Missed Service	Failed/ Missed Start-up	Failed Start-up Re-test: BrAC Range ≥	Failed/ Missed Rolling	Failed Rolling Re-test: BrAC Range >	Lock-outs	Vehicles	Attempted Circumvention
County	Month	Month	Month	Month	Full Pay	Pay Plan	Waived	Visit	Re-test	0.08	Re-test	0.08	Initiated		
Albany															
Allegany															
Bronx															
Broome															
Cattaraugus															
Cayuga															
Chautauqua															
Chemung															
Chenango											-				
Clinton															
Columbia														EW D	



Total Program Report														
	August 15, 2010 thru March 31, 2015													
		Installed by Class Payment Ordered												
County/Agency	# Orders Rec'd.	IID Not	Total % Not Installed	1	2	3	Total Installed	Total %	Full Payment	Payment Plan (Partial Payment)	Waived Payment	Total Payments	% Waived on Installed Only	
Albany Probation	2.037	1.384	68%	165	167	321	653		615	20	18	653		
Albany STOP-DWI	512	259	51%	0	0	253	253		241	1	14	253		
Allegany Probation	260	184	71%	0	17	59	76		60	6	10	76		
Broome Probation	505	440	87%	39	1	25	65	13%	57	4	4	65		
Broome District Att. & STOP-DWI	1,031	483	47%	526	22	0	548		491	7	50	548	99	
Cattaraugus Probation	711	493	69%	2	50	166	218	31%	169	10	39	218		
Cavuga Probation	280	263	94%	1	0	16	17	6%	17	0	0	17	0%	
Cayuga Counseling	231	119	52%	4	28	80	112	48%	111	0	1	112	19	
Chautaugua Probation	313	246	79%	1	22	44	67	21%	49	16	2	67	39	
Chautauqua Sheriff	481	363	75%	0	30	88	118	25%	117	1	0	118	0%	
Chemung Probation	354	290	82%	0	12	52	64	18%	61	0	3	64	59	
Chemung STOP-DWI	726	465	64%	1	68	192	261	36%	253	3	5	261	29	
Chenango Probation	323	236	73%	38	23	26	87	27%	50	19	18	87	219	
Clinton Probation	942	679	72%	244	0	19	263		150	61	52	263	20%	
Columbia Probation	333	224	67%	91	1	17	109		89	7	13	109	129	
Cortland Probation	406	268	66%	72	0	66	138		112	14	12	138		
Delaware Probation	165	130	79%	9	11	15	35	21%	18	7	10	35	29%	

Total Program Report of IID Orders & Installations Statewide: August 15, 2010 thru March 31, 2015

- √ 81,265 ignition interlock orders were issued
- ✓ 22,191 interlocks installed (rate of 27.3%)

IID Fee Payments:

- √ 90.1% (19,984) of defendants were ordered to pay the full cost of the interlock
- √ 3.8% (847) of defendants were ordered to make partial payment
- √ 6.1% (1,355) of defendants were granted waivers



July 10	July 10, 2015												
	New York State Ignition Interlock Annual Statistics: 2010-2014												
		# IID Installed by Class						Payment Ordered					
Year	# Orders Rec'd.	IID Not Installed	% Not Installed	1	2	3	IID Installed	% Installed	Full	Plan	Waived	% Waived on Installed Only	
*2010	4,620	3,117	67.5%	561	1	939	1,501	32.5%	1,362	46	93	6.2%	
2011	18,626	13,007	69.7%	1,625	34	3,964	5,623	30.2%	5,094	125	404	7.2%	
2012	18,288	13,391	73.2%	1,287	22	3,586	4,895	26.8%	4,367	184	344	7.0%	
2013	17,718	13,288	75.0%	1,216	459	2,755	4,430	25.0%	3,963	232	235	5.3%	
2014	17,475	12,992	74.3%	1,919	1,978	586	4,483	25.7%	4,069	200	214	4.8%	
TOTAL	76,727	55,795	72.7%	6,608	2,494	11,830	20,932	27.3%	18,855	787	1,290	6.2%	

 \ast Captures data from August 15, 2010 thru December 31, 2010



IID Negative Events/Failed Tests Report by County

				gative Event Counts nuary thru Decemb					
NYS Local Jurisdiction	Missed Service Visit	Failed/ Missed Start-up Re-test	Failed Start-up Re-test: BrAC Range ≥ 0.08	Failed/ Missed Rolling Re-test	Failed Rolling Re-test: BrAC Range ≥ 0.08	Lock-outs Initiated (Temporar y Lockout)	Vehicles Disabled (Permanent Lockout)	Attempted Circumventio n or Tampering	
	2014	2014	2014	2014	2014	2014	2014	2014	
Albany	313	1158	106	1225	25	589	100	12	
Allegany	14	48	4	51	g	44	3	0	
Bronx	113	494		556	7	238	40	15	
Broome	81	490	l I	348	3	197	22	2	
Cattaraugus	46 15	235 76		123 52	1	73	22	14	
Cayuga Chautauqua	15	119	1 1	52 39	4	86	12	٥	
Chemung	11	202	1	54	1	180	"		
Chenango	12	69	l I	65	1	57	9	2	

NEW YORK STATE Justice Services

July 10, 2015

Reports: IID Negative Events/Failed Tests by County

OPCA works with NY's Qualified IID Manufacturers & DCJS' Office of Justice Research and Performance (OJRP) to produce informative reports which relate directly to offender accountability.

The data reflects the following events for 2014:

- ➤ Missed Service Visit = 4,563
- Failed/Missed Start-up Re-tests = 22,778
- Failed Start-up Re-tests with BAC Range ≥ .08 = 2,579
- ➤ Failed/Missed Rolling Re-tests = 18,641
- Failed Rolling Re-tests with BAC Range ≥.08 = 534
- ➤ Lock-outs Initiated = 13,097
- ➤ Vehicles Disabled = 1,874
- ➤ Attempted Circumvention or Tampering = 305





IID Monitors' Contractual Tasks & Performance Measures

Maureen McKeown, Community Correction Representative I, DCJS OPCA

July 10, 2015



County Monitor(s) IID Tasks & Performance Measures

Task:

All operators court ordered to have an IID installed pursuant to "Leandra's Law" and/or its amendments **shall be registered in the New York State DMV License Event Notification System (LENS), or comparable system** for the duration of the period of Probation, Conditional Discharge, or the pre-sentence Ignition Interlock order, where the probation department or other monitoring agency is permitted access to LENS.

Performance Measure:

The number of operators court ordered to have an IID installed pursuant to such aforementioned laws who are registered in NYS' DMV LENS, or comparable system by the applicable monitor each quarter.



July 10, 2015

County Monitor(s) IID Tasks & Performance Measures

Task:

For all operators ordered to install an IID pursuant to Leandra's Law, but who have not had such devices installed because of operator's claim that they do not own or operate any vehicle(s), the applicable monitor will **make** inquiries to NYS' DMV at least once per quarter to ensure that no vehicles are registered or titled to such person.

Performance Measure:

The number of operators ordered to install an IID pursuant to such aforementioned laws who have not had such devices installed, regarding whom the applicable monitor has made inquiries to the NYS DMV to ensure that no vehicles are registered or titled to such person during each quarter.



County Monitor IID Tasks & Performance Measures

Task:

For vehicles found *registered or titled* to those operators ordered to install an IID pursuant to Leandra's Law, but who have not had such device installed because of operator's claim that they do not own or operate any vehicle(s), the applicable monitor will notify the court and district attorney forthwith and consider instituting violation actions where appropriate.

Performance Measure:

The number of notifications made by the applicable monitor to courts and district attorneys regarding those operators with vehicles found registered or titled to them but who have not had an IID installed because of the operator's claim that they do not own or operate any vehicle(s).



July 10, 2015

Grants Management System Reporting Outcomes October 1, 2013 to December 31, 2014

- Total IID cases reported for reimbursement: 20,529 (\$135 per order)
- Total added to LENS: 18,108
- Total DMV Checks made: 22,824
- Total Reports to Court & DA: 3,042 (13%)



Applying the Work Plan Tasks

- Monitor
 - Via LENS, Dial-In, Compass or IJP
- Record
 - Develop a tracking sheet for use by both probation and CD monitors
- Report
 - Quarterly reports must be submitted to the IID email address, mailed to finance and entered into GMS
- Collaborate
 - Reports must be a collaborative effort between probation and CD monitors and should reflect the data for both on all tasks



July 10, 2015

Panel One: IID Manufacturers

Moderator- Shaina Kern, DCJS OPCA

- Kent Owens, President & CEO, 1A LifeSafer, Inc.
- · Matt Strausz, CEO, 1A Smart Start, Inc.
- Kimberly Williams, CEO, Consumer Safety Technology, LLC.
- Hansueli Ryser, VP of Government Affairs, Draeger Safety Diagnostics, Inc.





- Device Functionality National Highway Traffic Safety Administration (NHTSA) IID Specifications
- o Implementation of NHTSA 2013 Devices in and out of New York State
- o Promising Practices & Lessons Learned in other Jurisdictions
- Increasing IID Installation Rates
- IID Advancing Technologies A Look Toward the Future



The National Highway Traffic Safety Administration (NHTSA) published a notice in the Federal Register on **May 8, 2013**, (78 FR 26849; NHTSA Docket 2013–0058) that revised the Model Specifications for Breath Alcohol Ignition Interlock Devices (BAIIDs) with an effective date of **May 8, 2014**. On March 30, 2015 NHTSA released technical corrections. This notice also proposed some additional changes to the BAIID Model Specifications and requested comments on the proposed changes.

1) Were there challenges in meeting certain requirements or test standards in terms of the revised specifications? If so, please elaborate. Do you feel the newer specifications will ultimately help the performance of IID units, the overall interlock industry, and State Interlock Programs? If yes, how so?



2) What has been your experience as manufacturers in terms of rolling out your NHTSA 2013 approved devices both in and out of New York State? Have many states adopted the current specifications? For those states adopting the current specifications, were devices installed before a certain date grandfathered in or was there a complete transition required within a certain timeframe, etc.?



July 10, 2015

3) What are some promising practices and/or lessons learned from other states and their ignition interlock programs, regulations, or laws? (i.e., compliance based removals)



4) Increasing IID program participation rates has been a struggle for many states and jurisdictions. While ignition interlock programs themselves may implement a number of tactics to increase program participation rates, what do you as manufacturers do in the states each of you are involved in to also try and increase such participation rates? (i.e., education and outreach to various stakeholders).



July 10, 2015

5) New features or refinements to IID technology continue to assist jurisdictions in the supervision and monitoring of ignition interlock cases. What do you envision or hope for in terms of where this technology will be in another 5 or 10 years? Additionally, do you feel advanced IID technologies will be utilized more nationwide in general or more with judicial and/or hybrid ignition interlock programs?



Panel 2: DWI Offender Accountability

Moderator- Maureen McKeown, DCJS OPCA

- Honorable David W. Fryer, Assistant Deputy Counsel, Office of Justice Court Support
- Karen Rankin, Assistant District Attorney, Bureau Chief, Queens DA's Office
- James Davis, Esq., Gerstenzang, O'Hern, Sills & Gerstenzang
- Luci Welch, Probation Director, Orleans County
- Michele James, STOP-DWI Coordinator, St. Lawrence County



STATE Justice Services



- Strengths and Challenges of Implementing an Effective IID Program
- Leandra's Law Revisions
- Ignition Interlock Installation Rates
- Negative Events/Failed Tests and Graduated Responses

1) Given your specific role and experience, what have been some strengths and challenges of implementing an effective ignition interlock program and/or working with offenders who are convicted of a Leandra's Law offense and ordered to install and maintain an IID?



July 10, 2015

2) What impacts have you observed as a result of the revision to Leandra's Law which occurred through Chapter 169 of the Laws of 2013?



3) How do you feel IID installation rates could best be increased?



July 10, 2015

4) What struggles do offenders appear to have in relation to their IID requirements and all that encompasses such?



5) What do you typically see, if anything, as to the courts response to DWI cases brought before them and to negative events (i.e., missed service visits, tampering, circumventions) or failed tests/retests reported to them?



Thank You!

Shaina Kern
Division of Criminal Justice Services
Office of Probation and Correctional Alternatives
(518) 485-8855
Shaina.kern@dcjs.ny.gov

Maureen McKeown Division of Criminal Justice Services Office of Probation and Correctional Alternatives (518) 485-9941

maureen.mckeown@dcjs.ny.gov

NEW YORK STATE Justice Services